

Employment: Employment rate

Downloaded from https://www.canterburywellbeing.org.nz/our-wellbeing/employment/employment-rate/ on 26/04/2024 3:36 AM

Employment improves physical health, mental health, and wellbeing [14]. The social effects of having a job are experienced at different levels. Having a job is important to an individual's wellbeing and to the others in the household, and to sustaining vibrant communities [11]. Employment boosts living standards, raises productivity, and fosters social cohesion [14].

The employment rate generally describes the overall employment-to-population ratio and gives a sense of how easily people can find paid employment. A high employment rate combined with a low unemployment rate is a sign of a robust job market. Several factors affect the employment rate, including the state of the economy, the availability of work, migration, and skill levels.

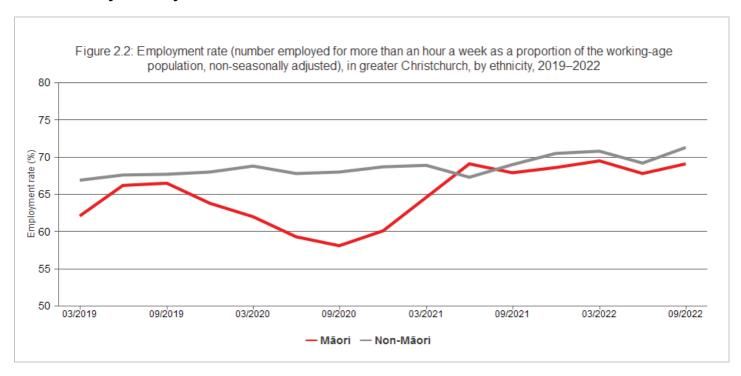
This broad measure does not, however, differentiate or illuminate the reasons why people are not working [15]. For example, they may be looking for work but unable to secure a job (unemployed), they may not want to be working at the moment, they may be retired, or they may be students in high school or university.

This indicator presents the (non-seasonally adjusted) employment rate for greater Christchurch and New Zealand. The employment rate is defined as the number employed (for more than an hour a week) as a proportion of the working-age population. The working-age population is the usually resident (expecting to live in New Zealand for more than 12 months), non-institutionalised, civilian population of New Zealand aged 15 years and over who live in private dwellings.



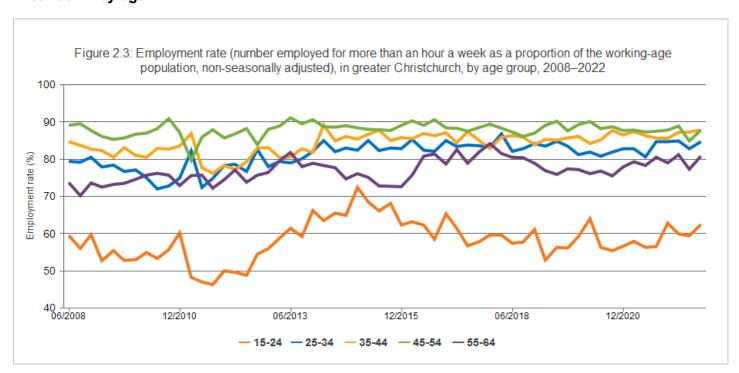
The figure shows a general pattern of an increasing employment rate (non-seasonally adjusted) for greater Christchurch and New Zealand, over the last ten (plus) years. Over the year to September 2022, the employment rate in greater Christchurch increased further to 71.1 percent; similar to New Zealand overall (69.1%, the highest rate for NZ since the series began in 1986) [16]. This increase at the national level is a result of employment growth exceeding growth in the working-age population over the year. The employment rate for greater Christchurch has outstripped the New Zealand rate since the beginning of the post-earthquake rebuild period (late 2012). The rate was steadily four or five percentage points above the national rate until June 2016, reflecting rebuild-related economic activity. However, since early 2016, the employment rates for greater Christchurch

Breakdown by ethnicity



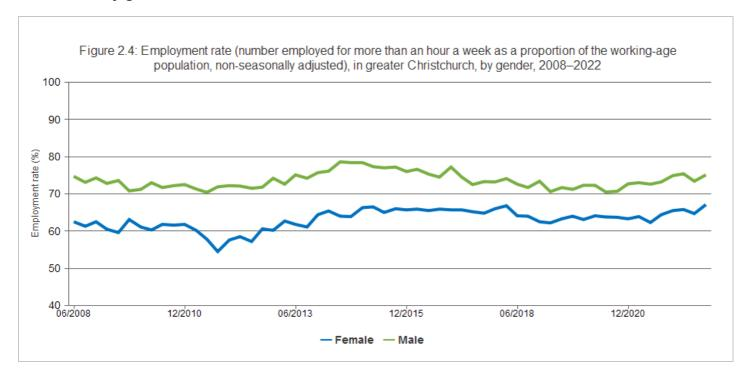
The figure shows a general pattern of an increasing employment rate (non-seasonally adjusted) for Māori respondents in greater Christchurch, from September 2020 (58.1%) to September 2022 (69.1%). Seventy-one percent (71.3%) of non-Māori respondents in greater Christchurch were employed in September 2022.

Breakdown by age



The figure shows a general pattern of convergence between the age groups, for non-seasonally adjusted employment rates in greater Christchurch over the last ten years. The employment rate for younger people (15–24 years) appears to have been influenced by earthquake and rebuild-related activities; declining substantially following the start of the Canterbury earthquake sequence, before rebounding during the years 2012 to 2015 (72.4%, December 2014), then flattening from 2016 to the most recent result of 62.4 percent.

Breakdown by gender



The figure shows noticeable differences between the female and male employment rate (non-seasonally adjusted) in greater Christchurch, following the beginning of the Canterbury earthquake sequence (employment rate for females falling from 61.8 percent in December 2010 to 54.5 percent in March 2012). This suggests that a greater proportion of females were adversely affected by the impact of the earthquakes on employment, compared with males. However, the employment rate for females appears to have recovered during the subsequent years, and has remained above pre-earthquake levels since late 2014. The approximately 10 percentage points difference between the male and female employment rates in greater Christchurch (75.1% male; 67.1% female, September 2022) is consistent with male and female employment rates for New Zealand overall (data not shown).

Data Sources

Source: Statistics New Zealand.

Survey/data set: Household Labour Force Survey to September 2022. Custom data request for greater Christchurch region.

Source data frequency: Quarterly.

Metadata for this indicator is available at https://www.canterburywellbeing.org.nz/our-wellbeing/index-data

REFERENCES

This is the full reference list for Employment.

- 1 Warr P (1987) Work, unemployment, and mental health. Oxford: Oxford University Press.
- 2 National Health Committee (1998) The Social, Cultural and Economic Determinants of Health in New Zealand: Action to Improve Health. Wellington: National Health Committee.
- 3 Milligan S, Fabian A, Coope P, Errington C (2006) Family wellbeing indicators from the 1981–2006 New Zealand Censuses. Statistics NZ, University of Auckland, University of Otago.
- 4 Waddel G, Burton AK (2006) Is working good for your health and wellbeing? London: Department of Work and Pensions, UK Government.
- 5 Dodu N (2005) Is employment good for well-being? a literature review. *Journal of Occupational Psychology, Employment and Disability* 7: 17-33.
- 6 Junaker R (1991) Unemployment and mortality in England and Wales: a preliminary analysis. Oxford Economics Papers 43: 305–320.
- 7 Statistics New Zealand (2014) A guide to unemployment statistics (second edition). Wellington: Statistics New Zealand.
- 8 Mathers C, Schofield D (1998) The health consequences of unemployment: the evidence. Medical Journal of Australia 168: 178-182.
- 9 Congdon WJ, Kling JR, Mullainathan S (2011) Poverty and Inequality. In: Congdon WJ, Kling JR, Mullainathan S, editors. Policy and Choice: Brookings Institution Press. pp. 140-172.
- 10 McGaughey E (2015) Behavioural Economics and Labour Law: LSE Legal Studies Working Paper No. 20/2014. In: Ludlow A, Blackham A, editors. New Frontiers in Empirical Labour Law Research: King's College London Law School.
- 11 Quigley R, Baines J (2014) The social value of a job. Wellington: Ministry for Primary Industries.
- 12 Wilkinson R, Marmot M, editors (2003) Social determinants of health: the solid facts 2nd edition. Copenhagen: World Health Organization.
- **13** Winefield AH, Delfabbro PH, Winefield HR, Duong D, Malvaso C (2017) The Psychological Effects of Unemployment and Unsatisfactory Employment on Young Adults: Findings from a 10-Year Longitudinal Study. *The Journal of Genetic Psychology* 178: 246-251.
- 14 World Bank (2013) World Bank Development Report (2013). Jobs. Washington DC: World Bank.
- **15** Ministry of Business Innovation and Employment (2017) Labour market terms explained. Retrieved from www.mbie.govt.nz/info-services/employment-skills/labour-market-reports/pacific-peoples-labour-market-trends/march-2017/terms-explained.
- **16** Statistics New Zealand (2023) Unemployment rate. Retrieved from www.stats.govt.nz/news/unemployment-rate-at-3-4-percent/#:~:text=The%20primary%20contribution%20to%20higher,the%20HLFS%20began%20in%201986.
- 17 Lucas RE, Diener E (2003) The happy worker: Hypotheses about the role of positive affect in worker productivity. In: Barrick MR, Ryan AM, editors. Personality and work: Reconsidering the role of personality in organizations (The organizational frontiers series). San Francisco: Jossey Bass.
- 18 Statistics New Zealand (2021) New Zealand General Social Survey 2021. Wellington: Statistics New Zealand.